DIRECTIONAL INFORMATION TO INSTITUTE FOR FUNCTIONAL INTELLIGENT MATERIALS (I-FIM)

Table of Content:	Pages
1. Direction for Delivery to I-FIM	2-6
2. Direction for Guests coming by public transport	7-11
3. Direction for Guests coming by self-drive	12 -18
4. Direction for Guests coming by taxi	19 – 22
5. Map to S16 Carpark 8	23

DELIVERY DIRECTION TO INSTITUTE FOR FUNCTIONAL INTELLIGENT MATERIALS (I-FIM)

VIA BUONA VISTA EXIT ON THE AYER RAJAH EXPRESSWAY (AYE)

❖ DIRECTIONAL INFORMATION FOR DELIVERY.




- Enter from South Buona Vista Road towards National University Hospital
- Pass Kent Ridge MRT station and NUH on the left, continue straight along Lower Kent Ridge Road
- Turn left into Science Drive 4

DIRECTIONAL INFORMATION FOR DELIVERY





Please drive into <u>Science Drive 4</u> and follow the sign to approach Blk S9 (Bearing left).

DIRECTIONAL INFORMATION FOR DELIVERY




At this point please keep left on the fork and continue driving straight to \$9.





DIRECTIONAL INFORMATION FOR DELIVERY



Please park at the FCC Lobby behind the handicap lot for delivery. Proceed to FCC Lobby at 2nd Level and take the lift to Level 9 to reach Institute for Functional Intelligent Materials (I-FIM) office.



DIRECTION TO INSTITUTE FOR FUNCTIONAL INTELLIGENT MATERIALS (I-FIM) FOR GUEST BY PUBLIC





- Alight at Kent Ridge (CC24) from the Circle Line rail line.
- Walk towards Exit A after exiting the station and continue to Bus Stop 3.
- Hopped on to free NUS shuttle bus: A1, A2, D1, D2 or K
- Alight 1 stop later at LT27.





- Once alight at LT27 bus stop, walk straight on the path walk along pass Science Drive 1
- Continue along Lower Kent Ridge Road until you see sign Science Drive 2
- Turn left into Science Drive 2



- Walk into Science Drive 2.
- Walk straight passed Frontier Canteen and you will see \$9.



- DIRECTIONAL INFORMATION FOR GUESTS
 - Please walk along the path to enter \$9 lobby. You will see Starbucks upon entering building.
 - Once in premise, please contact I-FIM staff to bring you to Level 9.



DIRECTION TO INSTITUTE FOR FUNCTIONAL INTELLIGENT MATERIALS (I-FIM) FOR GUEST BY DRIVING

VIA BUONA VISTA EXIT ON THE AYER RAJAH EXPRESSWAY (AYE)



- Enter from South Buona Vista Road towards National University Hospital
- Pass Kent Ridge MRT station and NUH, continue straight along Lower Kent Ridge Road
- Turn right into NUS Carpark 10.





- You should see NUS Car Park 10 signs when turned right.
- Please park in the available visitors' lots.



After parking please find this construction site in front of Car Park 10 and turn right to walk along the pathway towards Frontier.



• Please cross safely and walk straight along the pathway of Lower Kent Ridge road pathway.





• Walk along the pathway ahead for 230m until signage <u>Science Drive 2</u>.





- Please turn left once you see Science Drive 2 and walk straight ahead along the pathway.
- Walk straight passed Frontier Canteen and you will see \$9.



- DIRECTIONAL INFORMATION FOR GUESTS
 - Please walk along the path to enter \$9 lobby. You will see Starbucks upon entering building.
 - Once in premise, please contact I-FIM staff to bring you to Level 9.



DIRECTION TO INSTITUTE FOR FUNCTIONAL INTELLIGENT MATERIALS (I-FIM) FOR GUEST BY TAXI

VIA BUONA VISTA EXIT ON THE AYER RAJAH EXPRESSWAY (AYE)



- Enter from South Buona Vista Road towards National University Hospital
- Pass Kent Ridge MRT station and NUH, continue straight along Lower Kent Ridge Road
- Turn left into Science Drive 2



- Drive into Science Drive 2 for taxi to drop guest off at Car Park 7 before walking to S9.
- Walk straight passed Frontier Canteen and you will see \$9.



- Please walk along the path to enter \$9 lobby. You will see Starbucks upon entering building.
- Once in premise, please contact I-FIM staff to bring you to Level 9.



